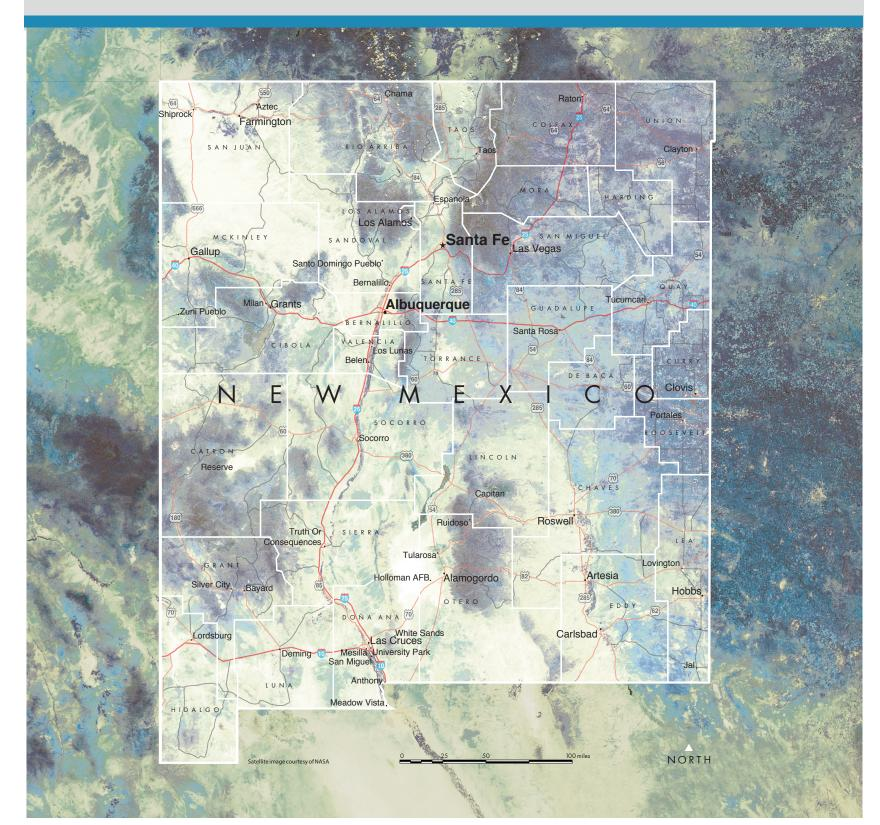
# **UNN** school of medicine LOCATION REPORT 2017

The University of New Mexico School of Medicine-Trained MDs



The Location Report is produced annually by the Office of Program Evaluation, Education and Research at the University of New Mexico (UNM) School of Medicine. This report provides a statistical overview of current location information for UNM-trained MDs who were licensed to practice in New Mexico in the past year, 2016.

### **QUICK FACTS:**

#### Who was licensed to practice medicine in New Mexico in 2016?

Among all MDs licensed in New Mexico,

- There were 1845 UNM-trained MDs licensed to practice in New Mexico in 2016 (Table 2A)
- Approximately 38% of all physicians licensed in New Mexico trained at UNM (1845/4817, Table 2A)
- UNM-trained MDs are licensed to practice in 30 of New Mexico's 33 counties (Figure 5)

Among all MDs trained at UNM School of Medicine,

- 23% of MDs trained at UNM are licensed to practice in New Mexico (1845/7881, Table 1)
- 19% of MDs who graduated from UNM's medical school are licensed to practice medicine in New Mexico (391/2022, Table 1)
- Almost 19% of MDs who completed their residency at UNM are licensed to practice medicine in New Mexico (888/4759, Table 1)
- 51% of MDs who both attended medical school and completed their medical residency at UNM are licensed to practice in New Mexico (566/1100, Table 1)

#### 2016 Specialty Information

- 53% of all UNM-trained MDs in New Mexico are licensed to practice in the primary care specialties of Family Medicine, Internal Medicine, Obstetrics & Gynecology, or Pediatrics (980/1845, Table 3)
- 23% of UNM-trained MDs in New Mexico are licensed to practice in one of four specialties: Anesthesiology, General Surgery, Emergency Medicine, or Psychiatry (423/1845, Table 4)

#### **About UNM School of Medicine**

- UNM School of Medicine graduated its first class of MDs in 1968. Before the UNM School of Medicine was created in 1962, there were residencies at the former Bernalillo County Indian Hospital (currently University of New Mexico Hospital), with the first residents graduating in 1955 (see the note on terminology below)
- On average, there are 400 medical students and 590 medical residents and fellows in training at the UNM School of Medicine
- Each year, approximately 100 medical students graduate and 180 medical residents and fellows complete their training at the UNM School of Medicine

### Note on Terminology

All MDs who graduated from UNM School of Medicine or who completed all or part of their residency at UNM are referred to as **UNM-trained MDs**.

**UNM-trained MDs** fall into three mutually exclusive categories:

- MD degree from UNM, Medical Residency out-of-state (**MD Only**)
- Medical Residency at UNM, MD degree out-of-state (Medical Residency Only)
- Both MD degree and Medical Residency at UNM (MD and Medical Residency)

### Table 1: Retention of UNM-Trained MDs, 2016

	MD Only**	Medical Residency Only	MD and Medical Residency	Total
Graduates	2022	4759	1100	7881
Graduates licensed to practice in NM	391	888	566	1845
Percent of total graduates licensed to practice in NM	19.3%	18.7%	51.5%	23.4%

# 70% 60% 51.5% 50% 40% Percent in New Mexico 30% 23.4% 19.3% 18.7% 20% 10% 0 MD and Medical Residency MD Only Medical Residency Total Only

### Figure 1: UNM-Trained MDs, Percent Licensed to Practice in New Mexico, 2016\*

\*Note: Location Reports from 2013 to 2015 used data from the AAMC State Physician Work Force Data Book.

\*\* Total number does not exclude MD-only graduates who may still be in training. The Office of Program Evaluation, Education and Research cannot verify graduates who may still be in training outside of the University of New Mexico.

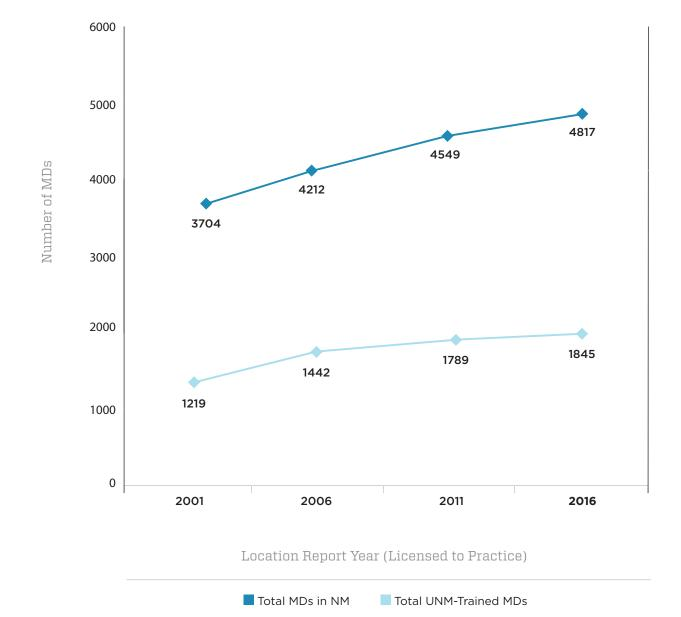


Figure 2: Total MDs Licensed to Practice in New Mexico and UNM-Trained MDs Licensed to Practice in New Mexico, for years 2000-2016

3 UNM SCHOOL OF MEDICINE LOCATION REPORT 2017

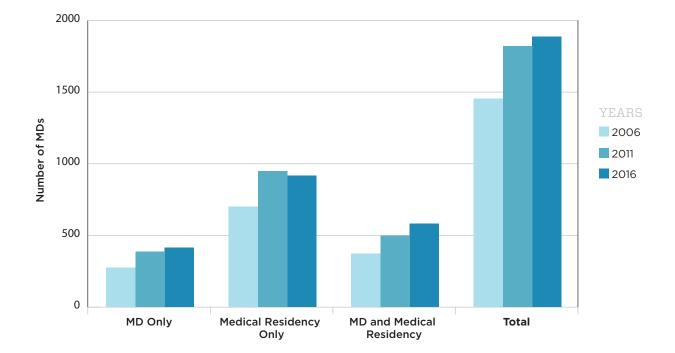
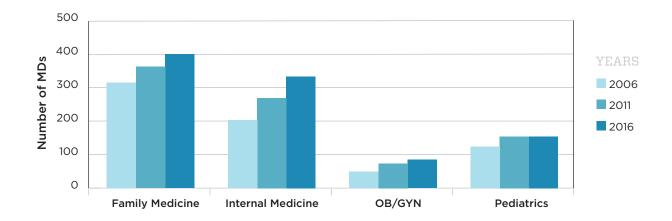
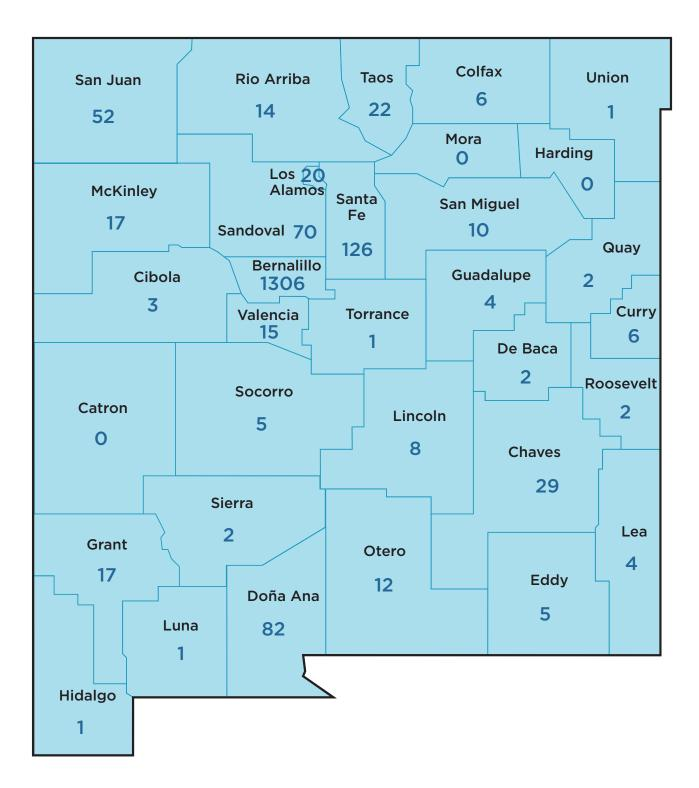


Figure 3: UNM-Trained MDs Licensed to Practice in New Mexico

## Figure 4: UNM-Trained MDs Licensed to Practice in Primary Care Specialties in New Mexico



# Figure 5: UNM-Trained MDs Licensed to Practice in New Mexico by County, 2016



				UNM-Tra	ined MDs by Trai	ning Type
		Total Number of MDs*	UNM-Trained MDs	MD Only	Medical Residency Only	MD and Medical Residency
All of New Mexic	со	4817	1845	391	888	566
Northwest Regio		472	157	52	57	48
	Cibola	18	3	2	0	1
	McKinley	81	17	6	10	1
	San Juan Sandoval	175 175	52 70	19 19	16 28	17 23
	Valencia	23	15	19 6	20	25 6
	Valericia	25	15	0	J	0
Northeast Regio	on – Total	718	203	51	99	53
	Colfax	15	б	2	2	2
	Guadalupe	4	4	1	1	2
	Los Alamos	56	20	6	8	б
	Mora	0	0	0	0	0
	Rio Arriba	37	14	4	4	6
	San Miguel	36	10	2	5	3
	Santa Fe	500	126	29	69	28
	Taos	67	22	б	10	6
	Union	3	1	1	0	0
Central Region -	- Total	2774	1306	214	674	418
	Bernalillo	2774	1306	214	674	418
Southeast Regio	on – Total	281	50	13	21	16
	Chaves	110	29	б	14	9
	Curry	56	6	4	0	2
	De Baca	2	2	0	1	1
	Eddy	47	5	2	2	1
	Harding	0	0	0	0	0
	Lea	45	4	0	2	2
	Quay	5	2	1	1	0
	Roosevelt	16	2	0	1	1
Southwest Regio	on – Total	572	129	61	37	31
	Catron	4	0	0	0	0
	Doña Ana	377	82	35	27	20
	Grant	60	17	8	5	4
	Gluite		1	0	0	1
	Hidalgo	1	; 1	0	0	1
┥ <mark>┶┍╴╴╴╴</mark>		1 19	8	7	0	1
	Hidalgo		-			
	Hidalgo Lincoln	19	8	7	0	1
	Hidalgo Lincoln Luna Otero Sierra	19 14	8 1	7 1	0 0	1 0
	Hidalgo Lincoln Luna Otero	19 14 70	8 1 12	7 1	0 0 3	1 0 2

# Table 2A: UNM-Trained MDs Licensed to Practice in New Mexicoby County and Public Health Region, 2016

\*New Mexico Medical Board 2016 Official List

23.4 10.8 6.6 11.3 13.5 13.3 3.0 24.5 10.9 8.5 31.2 - 9.2 12.2 24.7	9.0 3.6 1.1 2.4 4.0 5.3 2.0 6.9 4.4 8.5 11.1 -	38% 33% 17% 21% 30% 40% 65% 28% 40% 100% 36%	2,059,179 436,879 27,213 71,492 130,044 131,561 76,569 292,563 13,750 4,687 17,950
6.6 11.3 13.5 13.3 3.0 24.5 10.9 8.5 31.2 - 9.2 12.2	1.1 2.4 4.0 5.3 2.0 6.9 4.4 8.5 11.1 -	17% 21% 30% 40% 65% <b>28%</b> 40% 100% 36%	27,213 71,492 130,044 131,561 76,569 292,563 13,750 4,687
6.6 11.3 13.5 13.3 3.0 24.5 10.9 8.5 31.2 - 9.2 12.2	1.1 2.4 4.0 5.3 2.0 6.9 4.4 8.5 11.1 -	17% 21% 30% 40% 65% <b>28%</b> 40% 100% 36%	27,213 71,492 130,044 131,561 76,569 292,563 13,750 4,687
11.3 13.5 13.3 3.0 24.5 10.9 8.5 31.2 - 9.2 12.2	2.4 4.0 5.3 2.0 6.9 4.4 8.5 11.1 -	21% 30% 40% 65% 28% 40% 100% 36%	71,492 130,044 131,561 76,569 292,563 13,750 4,687
13.5 13.3 3.0 24.5 10.9 8.5 31.2 - 9.2 12.2	4.0 5.3 2.0 6.9 4.4 8.5 11.1 -	30% 40% 65% 28% 40% 100% 36%	130,044 131,561 76,569 292,563 13,750 4,687
13.3 3.0 24.5 10.9 8.5 31.2 - 9.2 12.2	5.3 2.0 6.9 4.4 8.5 11.1 -	40% 65% 28% 40% 100% 36%	131,561 76,569 292,563 13,750 4,687
3.0 24.5 10.9 8.5 31.2 - 9.2 12.2	2.0 6.9 4.4 8.5 11.1 -	65% 28% 40% 100% 36%	76,569 292,563 13,750 4,687
24.5 10.9 8.5 31.2 - 9.2 12.2	6.9 4.4 8.5 11.1 -	28% 40% 100% 36%	292,563 13,750 4,687
10.9 8.5 31.2 - 9.2 12.2	4.4 8.5 11.1 -	40% 100% 36%	13,750 4,687
8.5 31.2 - 9.2 12.2	8.5 11.1 -	100% 36%	4,687
31.2 - 9.2 12.2	11.1 -	36%	<ul> <li>Figure 1</li> </ul>
- 9.2 12.2	-		17 050
9.2 12.2	- 2 F		: 17,900
12.2	25	-	4,881
	3.5	38%	40,246
217	3.4	28%	29,393
54.7	8.7	25%	144,170
20.3	6.7	33%	32,937
6.6	2.2	33%	4,549
41.9	19.7	47%	662,564
41.9	19.7	47%	662,564
10.6	1.9	18%	264,181
16.8	4.4	26%	65,645
11.6	1.2	11%	48,376
9.9	9.9	100%	2,022
8.7	0.9	11%	53,829
-	-	-	695
7.0	0.6	9%	64,727
5.5	2.2	40%	9,041
8.1	1.0	13%	19,846
14.2	3.2	23%	402,992
10.7	-	-	3,725
18.0	3.9	22%	209,233
20.3	5.8	28%	29,514
2.0	2.0	100%	4,894
9.3	3.9	42%	20,497
5.6	0.4		25,095
11.0	1.9	17%	63,797
			11,988
			17,866
	: :		16,383
	12.2 34.7 20.3 6.6 41.9 41.9 10.6 16.8 11.6 9.9 8.7 - 7.0 5.5 8.1 14.2 10.7 18.0 20.3 2.0 9.3 5.6 11.0 6.7 9.5 1.2	12.2 $3.4$ $34.7$ $8.7$ $20.3$ $6.7$ $6.6$ $2.2$ $41.9$ $19.7$ $41.9$ $19.7$ $10.6$ $1.9$ $16.8$ $4.4$ $11.6$ $1.2$ $9.9$ $9.9$ $8.7$ $0.9$ $  7.0$ $0.6$ $5.5$ $2.2$ $8.1$ $1.0$ $14.2$ $3.2$ $10.7$ $ 18.0$ $3.9$ $20.3$ $5.8$ $2.0$ $2.0$ $9.3$ $3.9$ $5.6$ $0.4$ $11.0$ $1.9$ $6.7$ $1.7$ $9.5$ $2.8$	12.2 $3.4$ $28%$ $34.7$ $8.7$ $25%$ $20.3$ $6.7$ $33%$ $6.6$ $2.2$ $33%$ $41.9$ $19.7$ $47%$ $41.9$ $19.7$ $47%$ $10.6$ $1.9$ $18%$ $16.8$ $4.4$ $26%$ $11.6$ $1.2$ $11%$ $9.9$ $9.9$ $100%$ $8.7$ $0.9$ $11%$ $   7.0$ $0.6$ $9%$ $5.5$ $2.2$ $40%$ $8.1$ $1.0$ $13%$ $14.2$ $3.2$ $23%$ $20.3$ $5.8$ $28%$ $2.0$ $2.0$ $100%$ $9.3$ $3.9$ $42%$ $5.6$ $0.4$ $7%$ $11.0$ $1.9$ $17%$ $11.0$ $1.9$ $17%$ $11.0$ $1.9$ $25%$ $9.5$ $2.8$ $29%$ $1.2$ $0.6$ $50%$

# Table 2B: UNM-Trained MDs Licensed to Practice in New Mexico per 10,000 Population by County and Public Health Region, 2016<sup>+</sup>

<sup>+</sup>Calculation: number of doctors in the county divided by the population of the county multiplied by 10,000. \*2010 US Census Bureau figures

# Table 3:UNM-Trained MDs Licensed to Practice in New MexicoPracticing in Primary Care Specialties by County and Public Health Region, 2016

		Family Medicine	Internal Medicine	Obstetrics/ Gynecology	Pediatrics	Total
All of New Mexi	ico	401	338	89	152	980
Northwest Regi	on – Total	45	24	8	15	92
	Cibola	2	0	0	0	2
	McKinley	7	2	2	1	12
	San Juan	8	9	1	4	22
	Sandoval	22	10	5	8	45
	Valencia	6	3	0	2	11
Northeast Regio	on – Total	88	31	9	6	134
	Colfax	3	0	1	0	4
	Guadalupe	3	0	0	0	3
	Los Alamos	6	5	1	0	12
	Mora	0	0	0	0	0
	Rio Arriba	9	1	1	0	11
	San Miguel	6	1	0	1	8
	Santa Fe	48	19	6	5	78
	Taos	13	5	0	0	18
	Union	0	0	0	0	0
Central Region	– Total	206	253	64	120	643
<u> </u>	Bernalillo	206	253	64	120	643
Southeast Regio	on – Total	22	7	1	4	34
	Chaves	13	2	0	4	19
	Curry	1	3	0	0	4
	De Baca	2	0	0	0	2
	Eddy	3	1	0	0	4
	Harding	0	0	0	0	0
	Lea	1	1	1	0	3
	Quay	1	0	0	0	1
	Roosevelt	1	0	0	0	1
Southwest Regi	ion – Total	40	23	7	7	77
	Catron	0	0	0	0	0
	Doña Ana	21	15	3	4	43
	Grant	5	3	1	2	11
	Hidalgo	1	0	0	0	1
	Lincoln	4	2	2	0	8
	Luna	0	0	1	0	1
	Otero	4	3	0	0	7
	Sierra	1	0	0	0	1
	Socorro	3	0	0	1	4
			+	•	•	•

# Table 4: Trained MDs Licensed to Practice in New MexicoPracticing in Selected Specialties by County and Public Health Region, 2016

	Anesthesiology	General Surgery	Emergency Medicine	Psychiatry	Total
All of New Mexico	84	70	125	144	423
Northwest Region – Total	3	10	13	13	39
Cibola	0	1	0	0	1
McKinley	0	1	0	1	2
San Juan	2	6	9	5	22
Sandoval	1	2	4	5	12
Valencia	0	0	0	2	2
Northeast Region – Total	6	5	7	18	36
Colfax	0	1	0	0	1
Guadalupe	1	0	0	0	1
Los Alamos	2	0	0	3	5
Mora	0	0	0	0	0
Rio Arriba	0	0	2	0	2
San Miguel	0	0	0	2	2
Santa Fe	3	3	3	13	22
Taos	0	0	2	0	2
Union	0	1	0	0	1
Central Region – Total	65	44	97	108	314
Bernalillo	65	44	97	108	314
Southeast Region – Total	1	5	1	1	8
Chaves	0	2	0	0	2
Curry	0	2	0	0	2
De Baca	0	0	0	0	0
Eddy	1	0	0	0	1
Harding	0	0	0	0	0
	0		1	0	1
Lea		0	1		1
Quay	0	0	0	1	1
Roosevelt	0	1	0	0	1
Southwest Region – Total	9	6	7	4	26
Catron	0	0	0	0	0
Doña Ana	9	3	5	2	19
Grant	0	0	1	2	3
Hidalgo	0	0	0	0	0
Lincoln	0	0	0	0	0
Luna	0	0	0	0	0
Otero	0	2	1	0	3
Sierra	0	0	0	0	0
Socorro	0	1	0	0	1
	· · ·	<ul> <li>A second sec second second sec</li></ul>	•	*	

#### **Location Report: The Approach and Methods**

Our intent with this report is to provide the best available information about UNM-trained MDs who were licensed to practice in New Mexico in 2016. It is important to note that any recent relocation by these individuals may not be reflected in our data.

To be included in this report, the following conditions must have been met:

#### Each Individual included in the Location Report:

- 1) Has a Medical Doctor (MD) degree
- 2) Is a UNM School of Medicine and/or Graduate Medical Education graduate
- 3) Has an active license from the New Mexico Medical Board
- 4) Had a New Mexico address in 2016

This report consists of all UNM School of Medicine MD recipients from 1968 through 2016 and all MDs who completed their medical residencies at the University of New Mexico Hospital (formerly Bernalillo County Indian Hospital) from 1955 through 2016. A number of sources were used in the compilation of this report. The lists of University of New Mexico School of Medicine MD recipients (since 1968) and former residents (since 1955) were obtained from the University of New Mexico School of Medicine's Office of Medical Student Affairs and the Office of Graduate Medical Education, respectively. After these lists were obtained, the UNM-Trained MDs were matched to a list of active MDs with a New Mexico license, which is obtained annually from the New Mexico Medical Board. Additionally, known deceased and retirees are removed from the total number of UNM-Trained MDs.

#### If you have questions about this report, please contact:

Office of Program Evaluation, Education and Research MSC08 4550 1 University of New Mexico Albuquerque, New Mexico 87131-0001 Phone: 505-272-8069

Design, Illustration and Layout | UNM Health Sciences Center

